# Rail systems





# **Mounting plates**

#### Locatable

on

- the vertical TS enclosure section
- TS punched section with mounting flange,
  17 x 73 mm
- at the rear on the TE 482.6 mm (19") mounting frame

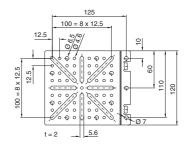
#### Material:

Sheet steel, zinc-plated, passivated

### Supply includes:

Assembly screws.

Packs of	Model No. TS
4	8612.400







### **Mounting plates**

#### Screw-fastened, large

On all enclosures and mounting parts with system punchings on a 25 mm pitch pattern.

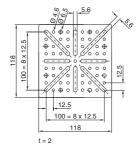
#### Material

Sheet steel, zinc-plated, passivated

### Supply includes:

Assembly screws.

Packs of	Model No. TS
4	8612.410





# **Mounting plates**

Screw-fastened, small

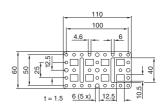
### Material:

Sheet steel, zinc-plated, passivated

#### Supply includes:

Assembly screws.

Packs of	Model No. PS
4	4532.000





### **Mounting bracket**

Screw-fastened on all enclosures and mounting parts with system punchings on a 25 mm pitch pattern.

### Material:

Sheet steel, zinc-plated, passivated

#### Supply includes:

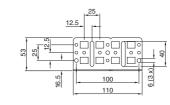
Assembly screws.

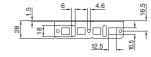
Packs of	Model No. PS
4	4597.000



# Accessories:

Screws, see page 1011. Cable tie for quick assembly SZ 2597.000, see page 1066.





**7**.