# Mounting bracket TS

Offers variable mounting opportunities for the mounting angle 23 x 23 mm.

E.g. for supporting external surfaces or creating an additional internal level.

#### Material:

Die-cast zinc

### Supply includes:

24 screws 5.5 x 13 mm.

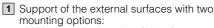
Packs of	Model No. TS
24	8800.370

# Accessories:

U nuts (recommendation: M6), see page 1010.

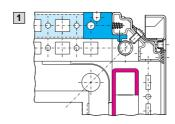
### Installation options:

- On the vertical TS enclosure section
  - flush with the outer edge of the enclosure or
  - flush with the enclosure clearance width.



- Without mounting plate (photo)With mounting plate (drawing)

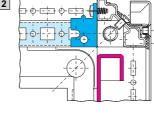




Two installation options for the inner mounting level:

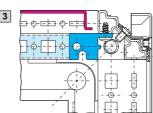
2 If there is no divider panel fitted.






3 With a divider panel fitted, and without or with a mounting plate in a set forward position.







## Mounting bracket PS

For variable attachment of punched rails 23 x 23 mm.

# Installation options:

- Optionally flush with:
  - Outer enclosure edge or
  - Enclosure clearance width
- On the vertical TS enclosure section via Adaptor rail for PS compatibility, see page 997
- On the horizontal TS enclosure section
- On enclosures and rails with rectangular system punching 12.5 x 10.5 mm.

## Material:

Die-cast zinc

# Supply includes:

1 set =

- 1 mounitng bracket,
- 1 screw M6 x 12 mm,
- 1 cage nut M6.



# Also required:

Packs of

24 sets

U nuts for punched rails (recommended: M6), see page 1010. Multi-tooth screws M6 x 12 mm,

see page 1011.

Model No. PS

4182.000