Signal pillars, LED compact

Benefits:

- Complete, ready-to-connect solution •
- Minimal build height •
- Extremely long service life of the LEDs
- (at least 70,000 h) therefore maintenance-free • Minimal assembly work and warehousing costs

Technical specifications:

Operating voltage: 24 V AC/DC Electrical connection: Screw terminals Light: LED Transmission angle: 3 x 120° Operating temperature: -20 to +70°C Flash function: Controllable via PLC Cable entry: Metric gland M12 x 1.5 for cable diameter 3.0 - 6.5 mm

Protection category: IP 65 to EN 60 529/09.2000

Connection picture SG 2372.100/.130/.140




GND 0 V (Ground)

А

+24 V DC (acoustic, where included with the supply) _

+24 V DC (LED light stages, from bottom to top, unneeded contacts are left free) _ |1 - |4|

		Description	Design	Code number ¹⁾
Mounting cut-out		Acoustic element in cover, controllable up to 90 dB, may be switched between intermittent and continuous tone	Without acoustic element	0
			With acoustic element	1
	2		None	0
			Red steady light	1D
			Red flashing light	1B
	3	LED light stages (max. 4 units)	Green steady light	2D
			Green flashing light	2B
Ordering example/ LED compact, configurable (from top to bottom): Signal pillar, 2-stage, acoustic component, red continuous light, green flashing light, screw fasteningPosition123456Code no.11D2B001	4		Yellow steady light	3D
			Yellow flashing light	3B
			Clear steady light	4D
	5		Clear flashing light	4B
			Blue steady light	5D
			Blue flashing light	5B
		Connection commencent	Screw fastening (cable infeed at bottom)	1
	6	Connection component	Magnetic attachment (cable infeed at side)	2



Connection adaptor

for signal pillar, LED compact For conduit mounting and mounting on support arm systems.

Material: Plastic

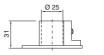
Colour: Black

|+ Accessories:

Packs of

1

Mounting components for conduit mounting, see page 1129. Mounting components for support arm system, see page 1129.



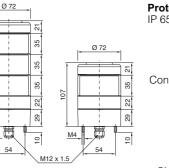


1125

Model No. SG

2372.120

7.10

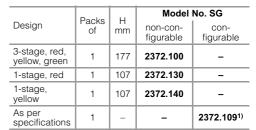


1

177

M4

1 Seal



¹⁾ Please additionally give the design code. Minimum order volume 10 units.

Delivery times available on request.



Bracket for wall mounting, see page 1128. For conduit mounting/support arm systems: Connection adaptor, see page 1125 Other mounting components, see page 1129.

Connection picture SG 2372.109

